PHOENX® DURABILITY X DESIGN™

U-

.

DURABLE LIGHTING MADE FOR MINING[™]

Every day, with every light, and for every project ...

... we are committed to durability. As we design, engineer and manufacture our products for the mining industry, we are constantly thinking about operators and what they need to do their jobs safely and effectively.



Every night, at mines around the world,

operators depend on Phoenix lights. From the first light we built in 1943 to the LED fixture that was installed last week, our product line has been a sequence of innovations inspired by mine operators worldwide and their evolving needs.

With unrivaled industry expertise and the highest level of technology available, Phoenix light fixtures bring a new level of safety and efficiency to your operations.



P&H

Just a few of the reasons you can count on Phoenix.

6 78 129 3,000+ >500,000

continents with Phoenix lighting years manufacturing lights vears in business mine sites globally

and the state of the

инини тинини

menning menning

LED fixtures

Our fixtures have been tested and proven ...

... in the most extreme conditions for over 78 years. We use measures like potted drivers, high quality finishes and marine grade components to ensure our fixtures thrive in the mining environment and last longer than any other option.

We test our fixtures by exposing them to the most extreme scenarios they are designed for shock, vibration, moisture, hazardous conditions ... Phoenix sends every fixture out the door with the confidence that it will stand up to the rigors of the mining environment.









Dragline

Phoenix has retrofitted more draglines to LED globally than any other lighting company. Why are operators choosing Phoenix? They need the highest level of durability along with uniform, consistent light under the boom. When these two factors are optimized, so is productivity and safety.



ModCom[®] 2 Hi

Dragline Inside and outside machine house, on boom Shovel On A-frame pg. 6



ModCom[®] 2 Max Dragline Outside machine house, on mast, on boom *pg. 6*

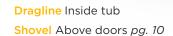


HDL-LED Series

Dragline Inside machine house Shovel Inside and under machine house pg. 9



Wayfinder™





SturdiLED[®]

Shovel Under machine house pg. 10



Electric Rope Shovel

Phoenix has been working with operators and OEMs to deliver quality illumination to shovels since the 1940s. Enabling the operator to effectively read the grade while maintaining the highest level of safety has always been a joint goal of Phoenix and its customers.





Cube-Light Wall Mount

Dragline Inside tub Shovel Above doors pg. 10





Shovel Perimeter (back and sides) pg. 9



Dozer & DC Blasthole Drill

Extreme shock, vibration and g-force often cause premature failure of lights, leading to lost productivity. Phoenix lights are designed to endure these conditions so operators can get their jobs done at any hour.

Dozer

DC Blasthole Drill

Sturdilite[®] Master Series

Dozer Above blade and tracks, operator's cab Drill Above and below deck, operator's cab pg. 9

Sturdilite[®] Move Series

Dozer Above blade and tracks, operator's cab Drill Above and below deck, operator's cab pg. 9







Sturdilite[®] Master Series

Haul Truck Driving, side and back lights Excavator Dig lights and perimeter lights pg. 9

Sturdilite[®] Move Series

Haul Truck Driving, side and back lights



Haul Truck & Hydraulic Excavator

The punishing work of a hydraulic excavator and haul truck need lighting that can take a hit. With consistent light and exacting standards of durability, operators are choosing Phoenix for their mobile equipment to keep productivity and safety high and maintenance at a minimum.



Flood Lighting



Coming Soon

ModCom[®] 3 Series Heavy Duty LED Floodlight

Patents pending

- the next generation of durable, compact, surface-mounted fixtures specifically designed for large AC mining equipment
- optional lighting controls that enable color tuning, power monitoring and preventative maintenance notifications
- custom designed optics, including new, no-glare perimeter optic, maximize fixture performance and increase equipment efficiency



Wattage up to 110W, 220W (pictured) or 410W Lumens up to 14,500, 29,000 or 50,000 Warranty 5 years



ModCom[®] 2 Series Hazardous Rated LED Floodlight

US Design Patent No. D805,241 S

- durable, compact, surface-mounted fixture designed for hazardous locations
- available in AC and DC
- amber option available



Wattage 125W, 240W (pictured) or 355W Lumens up to 14,000, 28,000 or 42,000 Warranty 5 years





Sturdilite[®] Master Series Low-voltage LED Floodlight

- durable, premium line of LED fixtures
- lightweight, compact design ideal for use on the most demanding mobile equipment
- customized optics minimize glare and provide precise optical control



Wattage up to 24W, 48W or 82W Lumens up to 2500, 5000 or 7600 Warranty 3 years



Flood Lighting



Sturdilite[®] Move Series Low-voltage LED Floodlight

- durable, economic line of DC-voltage LED work lights
- ideal for mobile mining equipment such as haul trucks, excavators, bulldozers and wheel loaders
- easy installation and fits easily into factory-installed positions



Wattage 19W, 40W or 64W Lumens up to 2000, 5000 or 7000 Warranty 1 year



Large Area Lighting



Highland[®] Series **High Mast & Area LED Floodlight**

- ideal for stockyards, haul roads and pit lighting
- can be paired with Phoenix LIT System[™] for advanced lighting controls
- designed to meet U.S. and Canadian requirements



Wattage up to 265W or 530W (pictured) Lumens up to 40,000 or 80,000 Warranty 5 years



CLIR[™] Series

High Performance LED Large Area Floodlight

- ideal for stockyards, haul roads and pit lighting
- exceptional output for effective long-distance lighting
- unmatched efficiency with maximum glare control



Wattage 630W Lumens 85,000 Warranty 5 years



Meridian Series High Mast & Area LED Floodlight

- ideal for stockyards, haul roads and pit lighting
- can be paired with Phoenix LIT System[™] for advanced lighting controls
- certified for markets outside of North America



Wattage up to 265W or 530W (pictured) Lumens up to 40,000 or 80,000 Warranty 5 years



Soar[™] Series

- can be paired with Phoenix LIT System[™] for advanced lighting controls



Wattage 960W Lumens up to 130,000 Warranty 5 years





Wayfinder™ LED Accessway Light

Patent Pending

- projects up to 1100 lumens to walkways, stairways and other small areas
- integrated emergency battery backup (EMB) option keeps the fixture illuminated for up to 120 minutes during power interruptions



Wattage 9W Lumens up to 1100 Warranty 5 years



SturdiLED[®] Super-rough Service LED Floodlight

US Design Patent No. D708,776

- potted driver, conformal coated circuit board and rugged shock mount base provides maximum vibration resistance
- replaces up to 150W HID or 500W quartz halogen



Wattage 37W Lumens 2900 Warranty 5 years



- High Mast & Large Area LED
- ideal for stockyards, haul roads and pit lighting
- - delivers powerful, high output illumination

Accessway & Flood Lighting



Cube-Light **Compact LED Area Light**

Australian Design No. 359170; US Patent No. D762,321 S

- simple, yet durable 13W LED area light
- compact design makes it ideal for use along accessways and stairways and in small spaces
- wall mount version available as a complete fixture or retrofit kit, an ideal replacement for jelly jar fixtures



Wattage 13W Lumens up to 1000 Warranty 3 years



Sturdilite[®] Grind 18W LED Floodlight

US Design Patent No. D957,023

- compact, yet durable design
- energy efficient and replaces up to 250W quartz halogen fixtures
- magnetic base accessory makes fixture ideal for maintenance or task lighting



Wattage 18W Lumens up to 2500 Warranty 5 years



Linear & Area Lighting



HDL-LED Series Heavy Duty LED

US Design Patent No. D720,875

- designed to replace linear fluorescent fixtures and up to 400W HID floodlights
- marine grade construction, potted driver and emergency battery backup (EMB) option
- ideal for applications that require hazardous ratings



Wattage 28W, 55W (pictured) or 83W Lumens 2850, 5700 or 8550 Warranty 5 years



Danger Light[™] Heavy Duty LED

- designed to illuminate the "danger zone" surrounding large mobile equipment
- provides a distinct, narrow, red or green beam to promote safety
- compact design with an adjustable mounting harp



Wattage 42W Lumens up to 3800 Warranty 5 years



Conveyo[™] LED Conveyor Belt Light

- ideal for use on conveyor belts, narrow pathways as well as general wall or pole mount lighting
- hazardous and marine rated options available
- amber and warm white options available



Wattage 50W Lumens up to 6500 Warranty 3 years




LEDLT LED Tube Light

- instant-on, surface-mounted fixture designed to replace up to a 2 foot, 2 lamp 17W linear fluorescent
- impact-resistant and lightweight fixture available in AC and DC
- ideal for task lighting and illuminating compact spaces



Wattage 10W Lumens 1250 Warranty 5 years





Additional Hazardous Rated Mining Lighting

ait in

Conquer[™] Series Floodlight Mid-watt Hazardous Rated LED Flood



Wattage 60W Lumens 6000 Warranty 5 years (-40°C to +64°C ambient temperature)

Conquer[™] Series Linear

Mid-watt Hazardous Rated Linear LED



Wattage 60W (pictured) or 80W Lumens 6600 or 9400 Warranty 5 years (-40°C to +64°C ambient temperature)

LFXB LED Series Explosion-proof LED



c (UL) us

Wattage 40W (pictured) or 80W Lumens up to 4200 or 8400 Warranty 3 years

Defend Flood[™] Series Explosion-proof LED Floodlight



Wattage 100W or 165W Lumens 14,000 or 23,500 Warranty 5 years

Metallic LED VP Series

Vaporproof Fixture

ABS

IP 66

Wattage 17W Lumens 1336

։(Սիս

c(UL) us

Wattage 39W

Lumens 2540

Warranty 3-5 years



Warranty 5 years

SLX LED/SLXP LED/ DLX LED docklite[®] Explosion-proof LED Floodlights



Command Flood® Series Marine Grade Floodlight





Wattage 120W (pictured), 240W or 360W Lumens up to 15,300, 32,000 or 48,000 Warranty 5 years

Ascend Series

Suspension Mounted LED High Bay Floodlight



CE 12/65

Wattage 100W or 230W Lumens 13,000 or 30,000 Warranty 5 years

ReadiLED[™] Series

LED Snaplight® and Retrofit Kit





Wattage 19W (pictured) or 38W Lumens 1975 or 3617 Warranty 3 years

LEDBM LED Berth & Mirror Light





Wattage 14W Lumens up to 520 Warranty 3 years



Additional Mining Lighting

DLA 2 *docklite*^{*} 9W Modular LED Loading Dock Light Head



US Design Patent No. D957,023



Wattage 9W Lumens 1100 Warranty 5 years


FlexPro *docklite*^{*} Flexible Arm LED Dock Light





Wattage 10W Lumens up to 1100 Warranty 3 years











Phoenix Lighting 8711 West Port Avenue Milwaukee, WI 53224 USA Phone: +1 414.973.3300 Email: mining@phoenixlighting.com www.phoenixlighting.com/mining